### 100% SMART ex works

Every S.CF DOCK+ 20-40 container chassis has the TrailerConnect® telematics system on board

All S.CF container chassis are equipped with **TrailerConnect® telematics** as standard. You have immediate access to the telematics portal and the **beSmart** and **beUpToDate** apps from Schmitz Cargobull.

#### Your advantages are:

- **Efficient fleet management** with real-time information on the current status of the fleet.
- Intelligent scheduling that optimises routes and on-time delivery while avoiding empty runs.
- Higher trailer availability proactive maintenance minimises downtimes and breakdowns.
- Reduction in process costs for trailer utilisation and personnel deployment.
- Monitoring of the tyre pressure control system reduces fuel consumption, increases tyre mileage and reduces tyre damage due to wear.













# Container chassis S.CF DOCK+ 20-40

Flexible use for the transport of 20', 30' and 40' containers

## Benefits at a glance:

- Versatile for containers from 20' to 40' with a tunnel
- Locking devices for 40' containers without a tunnel\*
- Better handling due to damped, pneumatic rear extension
- New underride guard at the rear
- TrailerConnect® tyre pressure monitoring system in accordance with ECE-141
- 100% SMART with telematics equipment ex works

- Innovative operating concept with simplified user guidance thanks to clear handling instructions on the vehicle, including operating videos via QR code
- Galvanised chassis made from open high-strength steel profiles
- For optimum protection against corrosion\*
- Two pairs of ferry lashings for ferry transport and intermodal transport
- Optimised spare parts supply through the use of Schmitz Cargobull standard elements
- Durable and robust Schmitz Cargobull quality




**Twist locks with protection** against twisting on four pairs of container beams as standard locking system.



**Folding lock** on the rigid front beam in the **twist lock position.** 



**Folding latch as PIN locking device** for tunnel containers on the front beam.



Easily **replaceable container** guides for containers on the front beam.



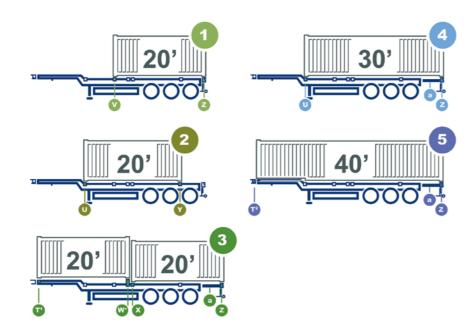
**Control unit for pneumatic locking** for the rear extension, optionally with manual locking\*.



New: **Damped rear extension** moves **pneumatically** to the selected locking position and brakes gently.

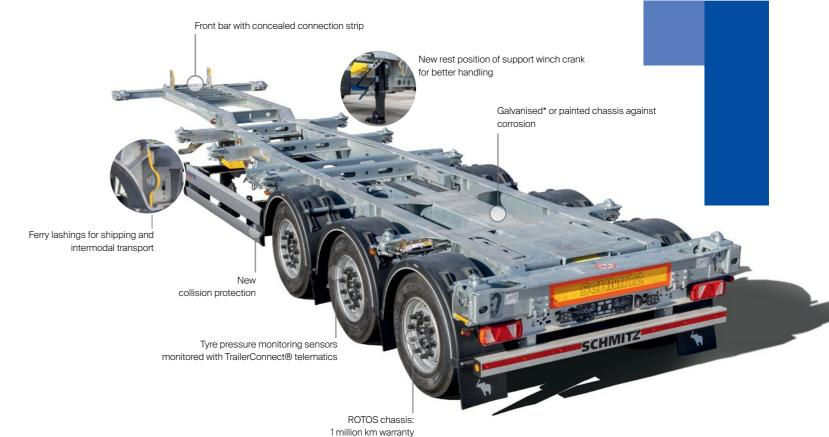
## Container chassis S.CF DOCK+ 20-40

**Container loading plan** 





New: TrailerConnect®
telematics equipment
with tyre pressure
monitoring system
ex works





With 2 x 20' loads, the height-adjustable **KLAPP LOCK** takes over the locking of the front container.



The height-adjustable **STEP LOCK®**\* on the rear extension allows 40' and 45' containers to be picked up without a tunnel in two simple steps.



Three pairs of folding **container supports\*** for containers without a tunnel.



New operating concept with loading plan and clear function and warning notices on locks and extensions.



**New labelling** on locks and extensions for reliable identification of the different loading positions, supported by a loading plan and operating videos via QR code.



The **lift axle\*** as a starting aid extends the wheelbase and increases the pressure on the drive axle. Unloaded, the lifted position reduces tyre wear.